

Student Program User Guide -Membership

VERIFICATION APPLICATION



Table of Contents

| Overview | 2 |
|---|---|
| Eligibility | 2 |
| Requirements | |
| Section A: Student Verification Application | |
| Section B: Student Membership Renewal | |



Overview

This user guide provides step-by-step instructions on applying to the IIA's Student Program by completing the student verification application.

Eligibility

Open to individuals currently enrolled in an undergraduate or graduate program who are registered for a minimum of 6 course credits at a college or university. Student membership is limited to a maximum of six years. Student membership (United States and Canada) is Free with approval of a student application. To maintain student status, students must provide evidence annually of their student status by submitting a transcript (unofficial is acceptable) reflecting classes in progress for the current semester.

Requirements

The IIA defines a student as:

- 1. An undergraduate student enrolled in at least 6 semester hours or equivalent.
- 2. A graduate student enrolled in at least 6 semester hours or equivalent.

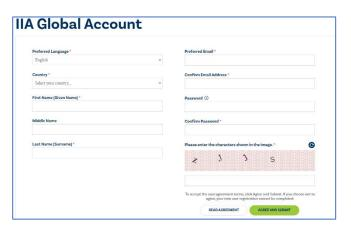


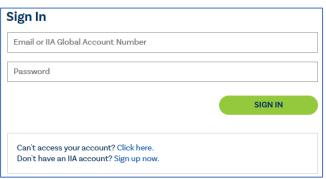
Section A: Student Verification Application

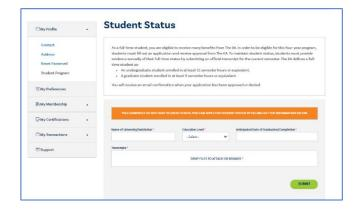
- 1. Visit https://register.theiia.org/ to create an IIA account.
 - If you already have an IIA account skip to step 4.
- 2. Establish account information
- 3. Select Agree and Submit

- 4. Visit https://myiia.theiia.org/Student/Index
- 5. Upon log in you will be directed to the Student Application.

- 6. Complete the required fields.
- 7. Upload a transcript / proof of current enrollment. Ensure the document includes the student's name, the school's name and a minimum of 6 credits.
- 8. Submit







IIA staff will process your student application and activate your complementary IIA student membership.



Section B: Student Membership Renewal

1. Complete Steps 4 – 8 above to submit your annual student verification through https://myiia.theiia.org/Student/Index